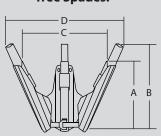
Truncated/Semi-Truncated Tree Spades:



380

Spac

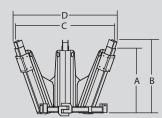
330i-c

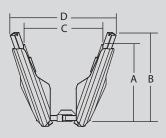
360i-c

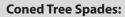
420i-c

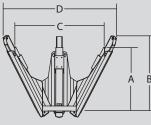
480i-c

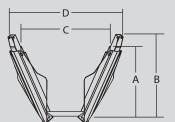
540i-c





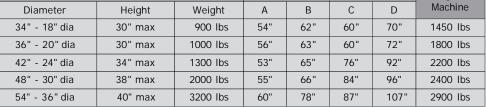








	••							
	:	3 Bladed M	odels with	Insid	e Fram	е		
de	Rootball		-	Height		Width		Weight of
	Diameter	Height	Weight	A	В	С	D	Machine
Di	26" - 18" dia	20" max	250 lbs	48"	48"	68"	68"	800 lbs
Di	28" - 18" dia	25" max	355 lbs	52"	52"	70"	70"	800 lbs
Di	32" - 22" dia	28" max	800 lbs	52"	56"	70"	78"	1400 lbs
Di	35" - 26" dia	30" max	900 lbs	53.5"	60"	72"	84"	1450 lbs
Di	37.5" - 26" dia	33" max	1070 lbs	59"	66"	76"	88"	1550 lbs
Di	39.5" - 26" dia	35" max	1150 lbs	64"	68"	78"	92"	1600 lbs
	3	Bladed Mo	dels with	Outsid	le Frar	ne		
de		Rootball		Hei	Height Width		dth	Weight of
Je	Diameter	Height	Weight	A	В	С	D	Machine
0	20" - 14" dia	18" max	200 lbs	46"	46"	60"	60"	600 lbs
0	26" - 18" dia	20" max	250 lbs	50"	50"	74"	74"	1000 lbs
0	28" - 18" dia	28" max	355 lbs	52"	52"	77"	77"	1000 lbs
0	32" - 22" dia	28" max	800 lbs	53"	56"	82"	87"	1600 lbs
0	34" - 26" dia	30" max	900 lbs	56"	60"	86"	92"	1650 lbs
	•	4 Bladed M	odels with	Insid	e Fram	е		
de	Rootball			Height Width			dth	Weight of
JE	Diameter	Height	Weight	A	В	С	D	Machine
)i	34" - 26" dia	30" max	1000 lbs	54"	62"	60"	70"	1700 lbs
Di	36" - 26" dia	30" max	1070 lbs	56"	63"	60"	72"	1800 lbs
Di	43" - 32" dia	34" max	1300 lbs	55"	64"	67"	78"	2200 lbs
)i	46" - 36" dia	37" max	1700 lbs	55"	64"	71"	82"	2300 lbs
)i	48" - 36" dia	38.5" max	2000 lbs	62"	73"	75"	87"	2400 lbs
)i	52" - 40" dia	38.5" max	2900 lbs	67"	80"	82"	92"	2450 lbs
Di	56" - 40" dia	40" max	3300 lbs	67"	85"	84"	100"	2900 lbs
Di	62" - 50" dia	48" max	4450 lbs	78"	92"	102"	116"	4200 lbs
Di	66" - 50" dia	48" max	4900 lbs	78"	96"	102"	120"	4400 lbs
Di	75" - 50" dia	49.5" max	5500 lbs	86"	104 "	110"	130"	5200 lbs
	3 or 4 Bl	aded Cone	Models w	ith Ins	ide Fr	am e (:	30)	
de		Rootball		Hei	ght	Wi	dth	Weight of
JC	Diameter	Height	Weight	Δ	B	C	П	Machine





DUTCHMAN INDUSTRIES INC. 3735 Sideline 16 N., Brougham Ontario, LOH 1A0

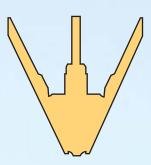
www.dutchmantreespade.com







• Built By The People Who Use Them The Most •



TEL: (905) 683 8233 FAX: (905) 683 8213 U.S.TOLL FREE: (800) 293 0070

TREE TYER

TREE REX

TREE PLANTER



When durability meets simplicity!

Whether you are a nursery, landscaper, or re-wholesaler Dutchman has the answer for you! Here at Dutchman Industries Inc. we continue to focus our attention on manufacturing the simplest and most durable line of nursery equipment. We are committed to providing the finest steel, components and valued service in order to meet the demands of the nursery and landscape market.

At a time where operators find themselves on much more rapid schedules, the possibility of downtime cannot exist. This is why we continue to evolve and upgrade our existing designs, electronics, hydraulics, and hinges, as well as constantly searching for solutions for an ever-expanding industry. Our customers have always been our best reference, and will conitnue to be our NUMBER ONE PRIORITY!

INDUSTRIES INC.

3735 Sideline 16 N. T. 800.293.0070 T:905.683.8233 Brougham, ON, Canada, L0H 1A0 F: 905.683.8213 www.dutchmantreespade.com

www.dutchmantreespade.com

	Tree Spade (Standa
	Tree Spade Features
	Tree Spade (30)
	Stabilizers for Skid S
	Tree Potter
\int	Tree Tyer
	Tree Rex
	Tree Planter
	Tree Staker
	U-Blades
	Other Products

Tree Spade Specifications....

Page	4
Page	5
Page	6
Page	6
Page	7
Page	8
Page	9
Page	10
Page	11
Page	11
Page	11
Daga	11

DUTCHMAN TREE SPADE

U.S. PATENT: #5,459,952 CDN PATENT: #2,146,703

PATENT: #2,306,199



In the early 1980's, Dutchmaster Nurseries Ltd. felt the need to build a better tree spade. By the early 1990s the new design was born, and made to withstand the abuse of high production digging. With the help of our operators, we feel we were able to produce the best spade on the market, that eliminated blade bending and produced a superior rootball. The Dutchman Spade can dig both a deep or a shallow rootball that accomodates the root system of all varieties of plants. All spades can be custom-made to meet your needs.

Dutchman's Tree Rex has the power and durability to manoeuver up to 50-inch diameter rootballs. It also has the flexiblity of handling delicate pots without causing any structural damage. Its many contact points allow you to grapple anywhere on the rootball minimizing the time taken to line up and adjust. The Tree Rex is equipped with an ergonomic joystick that enables the operator to load and unload trailers single-handedly, taking the bite out of your shipping costs!



DUTCHMAN TREE REX



Horizontal Rotation

Easy Access Inspection Port

Spherical Bearings

4" Base eliminates the use of a Pusher Plate



Pressure Compensated

Flow Control

Pistol Grip Joystick Included

Custom Length To Maximize Lift

Adjustable Cylinder clevis to correct wear

Unsurpassed Hydraulic Power

DUTCHMAN TREE REX ALLOWS YOU TO CLOSE ANYWHERE ON HE ROOTBALL. LESS TIME ALIGNING EQUALS MORE TIME SAVED.

Paddles Large Medium Small

Rootball Spread 50" - 28" Ball 42" - 24" Ball 36" - 18" Ball

www.dutchmantreespade.com

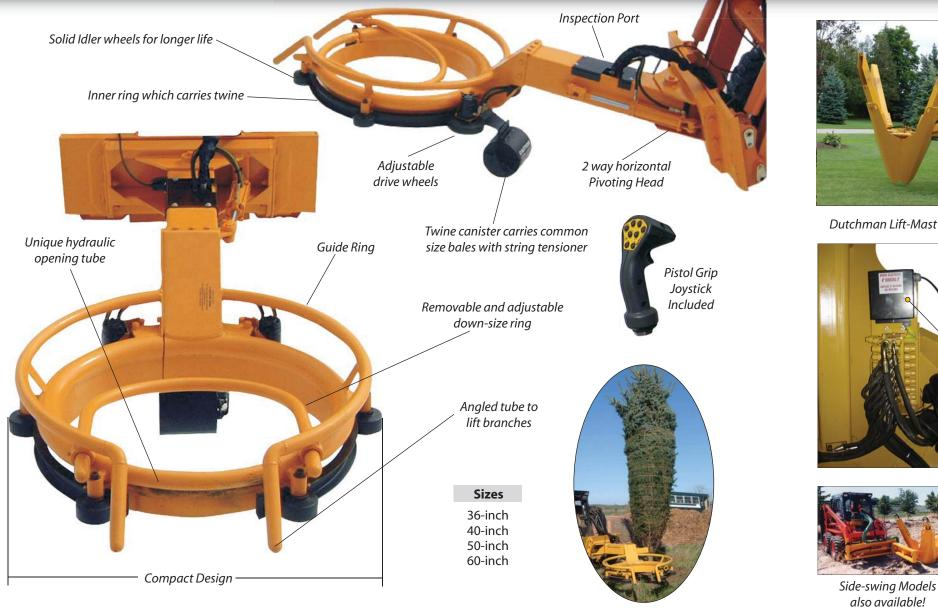
DUTCHMAN TREE TYER

U.S. PATENT: #6,981,443 CDN PATENT: #2,435,651



The Dutchman Tree Tyer is yet another innovative product capable of tying standing trees in seconds. Up to 40 trees can be tied per hour, cutting the cost of labor dramataically! Angled tubes for initial branch lift, hydraulic gate-opening, and insert "downsizing rings" make it very user-friendly to center & tie. Designed and used at our own nursery, this rugged tree tyer was built to last with little or no maintenance. It's unique design allows for a tight, even wrap for all trees, reducing the chance of damaged branches while shipping.

All Dutchman's Tree Spades come complete with a 5 or 7 section pendant control box or a Manual Valve. The pendant box is connected to the skid-steer/loader by way of a single plug. The optional pistol grip joystick allows the operator (in most machines) to remove a joystick handle and replace it with ours. Dutchman is proud to have launched a new electronic control system. The new "circuit-board" design radically improves any downtime and creates a user-friendly method of repair. The universal controls use a simple, 9-wire cable & plug to connect to the spade. This design then, can allow an operator to use multiple Dutchman attachments with a single controller.

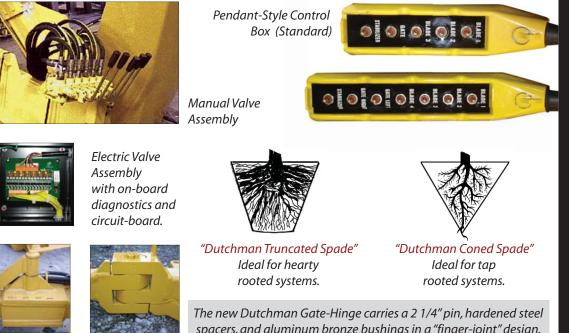


THE SIMPLEST AND FASTEST WAY TO TIE YOUR TREES!



Dutchman Lift-Mast Assembly for mounting a Tree Spade to rear of any tractor.









Old-Style Gate-Hinae

New-Style Gate-Hinae

vs.

TREE SPADE FEATURES



Pistol Gip Joystick



New "Round Frame" for Models 240i and 280i

spacers, and aluminum bronze bushings in a "finger-joint" design. It has over double the surface area of the competition and virtually eliminates soil getting into the gate housing.

INCREASE YOUR PRODUCTIVITY WITH A PROVEN PERFORMER!

www.dutchmantreespade.com

CONE SPADE & STABILIZERS



In recent years Dutchman's Nursery Equpiment has spread to various markets within North America. Southern soils with "tap-rooted" trees have created a strong demand for coned spades. A redesigned coned spade (C-series) is now part of Dutchman's expansive equipment line and is produced in sizes of 33", 42", 48", and 54". These spades are built with the same renowned tower, frame, hinge, and blade durability that owners have come to expect. Designed for 30° baskets, the Dutchman Coned Spade will dig 100% of your nursery material for years to come.

In keeping with our continued focus to meet the demands of the nursery industry, Dutchman has designed an innovative Potting spade with interchangeable blades. These machines are capable of fitting fiber and plastic containers ranging in size from 5 gallon to 25 gallon. Dutchman's efficient Potter design is guaranteed to increase your productivity; potting at a rate of five plants every minute that translates to approximately 3000 plants a day using just 2 labourers. A unique 4 bolt-pattern allows the user to interchange blades quickly and easily.

Dutchman's coned spade meets competitors height and width specifications. However, unlike conventional spades that have a fixed width and height, the Dutchman's C-series can be further reduced simply by lowering the blades to create a more compact option.









nurseries.

IZERS FOR ALL SKID STEERS & All Stabilizers come complete with hook-up connections, hose kits, and are designed not to extend beyond the wheel-base of your skid-steer.





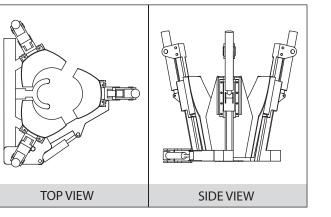












THE FASTEST POTTING MACHINES IN THE MARKET

www.dutchmantreespade.com

DUTCHMAN POTTER





Horse-shoe Platform to hold the soi in place while retractina the blades



Dimensions and Specifications				
Potter Size	Length of Machine	Width of Machine	Height of Machine	Weight of Machin
13-inch 14-inch 15-inch 16-inch 17-inch 18-inch 19-inch 20-inch	46" 46" 38" 39" 40" 52" 52"	46" 46" 48" 49" 50" 51" 52" 52"	54" 54" 56" 56" 56" 58" 58"	590 lbs. 590 lbs. 600 lbs. 610 lbs. 620 lbs. 630 lbs. 640 lbs. 650 lbs.

DUTCHMAN TREE PLANTER

DUTCHMAN STAKER & BLADES



Dutchman Planter is designed to plant 8000+ trees a day under ideal conditions. It has the ability to carry 1200+ WHIPS or 400 branched trees on its side platforms. It is also equipped with a front pivoting bar that allows for a change in depth of the plow shoe while keeping the backfilling and packing components the same, as you move over grades. The backfill blades and packing wheels can also be adjusted so that nursery stock will be securely planted using any plow shoe size. Built for quality tree setting and successful growth.

Dutchman Staker is designed to minimize the time and cost of staking large quantities of trees. At 15 seconds a tree, the Staker can stake thousands a day. Also used as a pruning platform, it can connect to the auxiliary hydraulics of most skid-steers.







Side-walls deep enough to accomodate root mass



Tree Planter with Adjustable Row Markers

Dutchman Shade

Dutchman Seedling Planter

Replaceable cutting shears and front tooth helps to ensure that the plow shoe does not wear.

Features

Interchangeable Shoes **Replaceable Cutting Edges Optional Adjustable Row Markers** Double-clevis Pins for higher Torque Tractors **Two Packing Wheels** Adjustable Backfill Blades Can plant upto 8000 trees daily Side Rack to accomodate Trees & Workers Side racks carry a total of 1200 WHIPS

Shade Tree	Seedling
Planter	Planter
(Shoe Sizes)	(Shoe Sizes)
14-inches	4-inches
18-inches	6-inches
20-inches	8-inches
24-inches	10-inches

BUILT FOR QUALITY TREE SETTING AND SUCCESSFUL GROWTH



A SIMPLE BUT **EFFECTIVE TOOL** to straighten JR INVESTMENTS

Pin Size	Stake Siz
1 1/4″	1" or less
1 1/2″	1 1/2" or le
2″	1 3/4" or le





Dutchman U-Blade is yet another versatile tool that can either dig your small nursery stock or clear out

any unwanted materials. Built with strength in mind, the Dutchman U-Blade is completely welded (no-bolts) and is produced in sizes from 20" right up to 36" in diameter.

ASK ABOUT DUTCHMAN'S NEW LINE OF TRUCK SPADES CURVED AND STRAIGHT BLADE MODELS RANGING IN SIZE FROM 50" TO 102"



www.dutchmantreespade.com



Dutchman Grader Blade is ideal for backfilling rows and holes, allowing one operator to clean acres of rows in a matter of minutes. Adjustable blades can be operated either hydraulically or manually. The blade comes complete with a replacable horizontal cutting edge.

Dutchman Staking Machine

Dutchman Grader Blade



Dutchman U-Blade

